Optimal Resume

Free to students, online, award-winning software!

- Resume
- Cover Letter

Cobleskill

Center for Career Development

Location: Van Wagenen Library, Room 109
Telephone: (518) 255-5624 ■ Fax: (518) 255-5263
E-mail: careerdevelopment@cobleskill.edu
Web: cobleskill.edu/careerdevelopment

Examples of How to List Leadership Experience

Residential Life Office, SUNY Cobleskill, Cobleskill, NY

Senior Resident Assistant, August 2017 – present

- Assumed supervisory responsibilities in addition to Resident Assistant duties
- Night Host Coordinator: develop weekly schedule and monitor time sheets
- Participate in Residential Life Professional Staff meetings
- Assist with selection, training and supervision of RA and student staff
- Observe at least 6 scheduled office hours per week for walk-ins
- Serve as administrator in charge in the absence of Residence Hall Director

Resident Assistant, August 2016 – present

(List 3-4 action statements)

- Develop a sense of community on a floor of _____ students
- Create and implement educational and social programs to aid student development
- Act as a role model and behave in a professional manner
- Execute administrative tasks related to the operation of the residence hall
- Interpret student concerns and propose solutions
- Support the enforcement of the campus Student Conduct Codes and college policies
- Mediate interpersonal conflicts and reinforce campus policies for a _____ person residence hall
- Serve as a leader and role model while promoting an atmosphere of community and cultural diversity

Admissions Office, SUNY Cobleskill, Cobleskill, NY

Student Ambassador, August 20156- present

- Establish relationships with prospective students and assist them with admission process
- Assist with Campus Open Houses and Accepted Student Days and give campus tours
- Contact students and interview them for scholarships
- Developed excellent communication, listening and customer service skills

Center for Academic Support and Excellence, SUNY Cobleskill, Cobleskill, NY **Tutor,** Fall 2016 – present

- Provide one-on-one assistance to students having difficulty with math and English
- Assist students with homework assignment, project management and test preparation

Residential Life Office, SUNY Cobleskill, Cobleskill, NY

Night Host, Fall 2017

- Monitor traffic coming in and out of the residence hall
- Register guests
- Conduct rounds of the hall every hour to ensure a safe and quiet environment

Wieting Hall Council, September 2014 – present

- **President**, Fall 2017
 - Conducted weekly meetings, delegate tasks, lead event development and implementation
 - Coordinated hall-wide Halloween Decorating Contest
 - Oversaw preparations for hall semi-formal and dinner, 100 students attended
- Secretary, Spring 2017
 - Recorded minutes and assisted President with writing and producing publications
- Floor Representative, Fall 2016
 - Attended weekly meetings and acted as liaison between the council and floor-mates

Optimal Resume - Creating an Account & Resume

- → Use Firefox or Google Chrome, not Explorer as your browser.
- → Go to: http://www.cobleskill.edu/careerdevelopment, click on right →



FIRST TIME USERS: Click on: "Create New Account." Type in your Cobleskill.edu email and you will receive a validation code. Copy and paste this into the log-in page.

Add contact information & accept Terms/ & Conditions. Here are some tips for your contact information:

- Use dashes: 518-555-0000
- Use capitals: Sample Student, 000 Hill Road, Delanson, NY 12053
- List your *permanent* address. All of this information is kept strictly confidential.
 (You can add your campus address later (Bouck Hall Box number) if you receive mail here, too.)
- Use a professional sounding email address. Your college email address is a good one to use.
- 1. Click on "Create New Resume" to start a new resume.
- 2. Name your resume (use the name of the company/organization to which you are applying).
- 3. Click "Start Resume."
- 4. Click "Continue" under "Browse Section Sets" in the middle.
- 5. Under "Resume Types," click on "Career Center Preferred." Click "Continue."
- 6. To add information or edit a section, click the section header. A text box will appear. Enter your information. Use **SAMPLE** resumes in this packet as guides.
 - Use the "Examples" tab. If you see text you like, click "Add". That information will be put in the resume. If you see words in a bracket, [], that means you need to add specific information. Delete the brackets after you do that.
- 7. Click "Save" when you are done working on a section. You can skip between sections. Here are some more tips:
 - **Objective:** no longer used on a resume since the cover letter states the position for which you are applying.
 - **Education:** click on "Examples" and "Add" your degree. State University of New York at Cobleskill needs to be spelled out see *sample resume*. List the degree you are <u>currently</u> working on, and then list your Associate degree (if applicable) under it.
 - Under the official degree title, put "Anticipated" followed by the month and year you expect to earn your degree. Under that, you can list your GPA, if it is over a 3.00.
 - Relevant Courses: it is recommended they are listed in 2 columns. To do this, click on the 6th tab to the right called "Resume Table." A pop-up will ask you how many columns and rows you want. Start with 2 columns and 3 rows. List course titles related to the job description.
 - Work Experience: List your current or most recent job first, and then go back in time.
 - Job Title = your position (ie. Cashier)
 - Employer Name = company name (Price Chopper)
 - Employer Location = city and state. You **don't** need the address and zip code
 - Date Range = Spell out months (ie. March 2015 present, Fall 2014 present, Summer 2015 or July 2014 – August 2015)
 - Job Duties: Start each description with an action verb. Examples:
 - Gained knowledge of pet products
 - Utilized interpersonal skills to provide excellent customer service
 - Operated cash register and balanced cash drawer daily

8. Activities: List SUNY Cobleskill and then club name, as well as dates. Examples:

SUNY Cobleskill Woodsmen Club, Fall 2015-present

SUNY Cobleskill Pearson Hall Council, Fall 2015

Howes Cave Animal Shelter, Volunteer, 2012-present

9. Related Skills: List any additional skills not already mentioned above. Examples:

Excellent communication skills; verbal and written

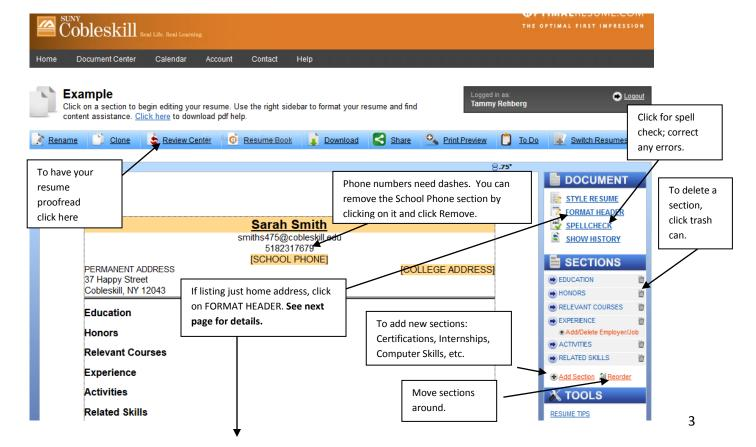
Fluent in Spanish

Highly organized; manage time well

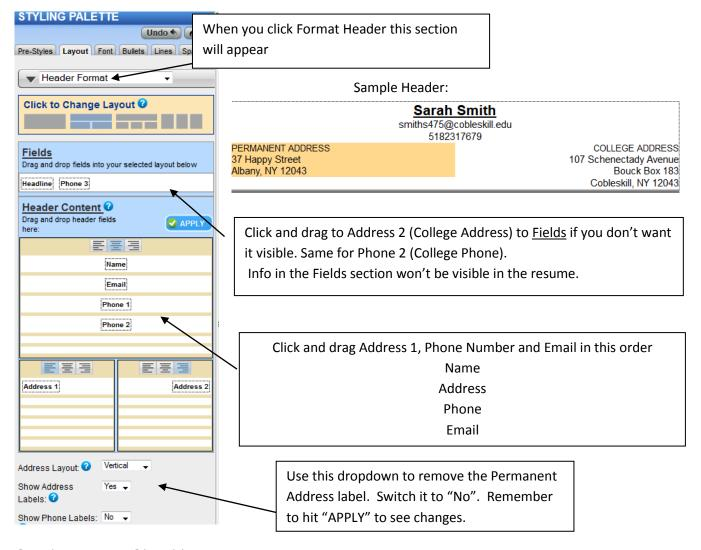
Other tips:

- Don't use the word "I" in the resume.
- Use the sample resumes in this packet as a guide. Notice there are no paragraphs of text. The information is concise and bulleted.
- Other sections you may want to add include: Certifications, Licenses, Computer Skills,
 Volunteer, Military Service, Professional Affiliations, Scholarships, Study Abroad, Internship, etc.
- The average college resume should fit on 1 page.
- Once in college, no high school information is listed. References are listed on a separate document.
- 10. Run a SPELL CHECK on the right, under Document, click "Spell Check."
- 11. Click the "Download" tab to view it in Word. Save as a .pdf to email so margins remain.
- 12. If you are ready to have someone review your resume, click on "Review Center." Type a message to say if your resume is for a job, internship, scholarship or transfer to another college.

 Allow a week for the resume to be reviewed and returned to you. For <u>Career Prep</u>, submit in Moodle under "Career Prep" community group.



If you live in one location, center your "Permanent Address" under your name



Quick Resume Checklist:


The #1 resume writing tip!!

Is your resume tailored to the job you are applying to? Read the job description. Make sure the skills and experience the employer is looking for is shown in your resume!!!!

- □ Arial font, size 11-12 pt, .8" margins, heading is formatted.
- □ No high school or reference information is on resume.
- □ Heading has 1 or 2 addresses with phone/email, phone # has dashes. City, States are capitalized.
- Official degree is bolded, listed under State University of New York at Cobleskill, Cobleskill, NY.
- □ "Anticipated month year" is listed under degree.
- □ Relevant Courses listed in a table of two columns, titles have capital letters
- □ Work history begins with current/most recent job and works backward in time. Dates are consistent.
- □ Employer Name is the company name. Location is city, state.
- □ Bulleted job duties begin with action verbs.
- □ Verbs are in correct tense. Use "Managed" for a past job vs. "Manage" for a current job.
- □ Spell Check has been used!

DERRICK R. CRANE

214 Ford Street Potsdam, NY 13676 <u>cranedr@cobleskill.edu</u> 315-555-1000



EDUCATION

State University of New York at Cobleskill, Cobleskill, NY Bachelor of Technology, Information Technology

Anticipated May 2018

GPA: 3.52

HONORS

Phi Theta Kappa Honor Society, Spring 2015

Recipient of a Clark Foundation Scholarship, Fall 2014 - present

RELEVANT COURSES

Network Technology Network Design Concepts Network Administration Project Management Systems Data Communications and Networking Software Integration and Interoperability Organizational and End-User Information

Network Security

RELATED EXPERIENCE

Student Technology Services Assistant SUNY Cobleskill

August 2017 - Present Cobleskill, NY

- Work with Information Technology Service staff to deliver technology support services to the entire campus community
- Answer Computing @ Cobleskill Help Center calls
- Assist faculty in classroom technology
- Manage and maintain student computer labs
- Provide media services set-up and instruction

Computer Technology Intern

Summer 2017 Cobleskill, NY

Bassett Hospital

 Assisted Computer Services Manager with hardware, software, and network installation and support of 200-250 user system

- Backed-up servers and email/post office
- Installed and upgraded software
- Maintained support contracts and coordinated with software vendors

COMPUTER SKILLS

- Able to configure Cisco Routers and Switches and apply VLANS, access lists, OSPF, trunking, port security, and encapsulate PPP
- Proficient with all versions of Microsoft Windows and Microsoft Office
- Performed troubleshooting and problem solving on servers in a lab environment
- Exercise system administration in a Windows Server 8.1 environment

ACTIVITIES

SUNY Cobleskill Student Government Association, Senior Representative, Fall 2017 Student Community Service Club, Vice President, Fall 2016 Men's Soccer Team, Fall 2016 and 2017

RELATED SKILLS

Proficient in Spanish

Highly organized and manage time well

Excellent problem solving, interpersonal and communication skills

Outstanding customer service skills and experience

ANOTHER SAMPLE INSIDE!

DERRICK R. CRANE

Permanent Address:

214 Ford Street Potsdam, NY 13333 Cell: (315) 432-1000

College Address: Bouck Hall Box 0000 SUNY Cobleskill Cobleskill, NY 12043 cranedr@cobleskill.edu

EDUCATION

State University of New York at Cobleskill, Cobleskill, NY

Bachelor of Technology, Agricultural Engineering Technology

Anticipated May 2018

GPA: 3.52

Associate in Applied Science, Agricultural Engineering Technology, May 2016

John Deere Agricultural Technology Concentration

GPA: 3.63

HONORS Phi Theta Kappa Honor Society, Spring 2015

SUNY Cobleskill Dean's List, Fall 2014 - present

RELEVANT COURSES

Fuel Systems **Engine Dynamics**

Hydraulic Troubleshooting Construction Equipment Systems Advanced Ag Equip Diagnostics **Equipment Test and Development**

RELATED EXPERIENCE **Agricultural Equipment Technician Intern**

Munson Tractor Supply

Summer 2017 Sharon Springs, NY

Performed service on tractors, combines, forage harvesters and other equipment

- Organized set-up and pre-delivery of new equipment
- Trained in parts and service computer systems

Equipment Operator

September 2014-present

Cooperstown, NY

Happy Valley Farm

- Operate, repair and maintain equipment
- Perform various types of field work
- Assist with construction of several structures

Four Leaf Clover Farm (family business)

Milford, NY

- Assist with all decisions regarding farm operations
- Responsible for maintenance and repairs on all light and heavy machinery

ACCREDITATION CDL Class A driver

& LICENSES

Certified in Mobile Air Conditioning Systems (609 certification)

ACTIVITIES

Senior Representative Student Government Association, Fall 2017 - Present Vice President of Student Community Service Club, Fall 2016 - Present Coordinated club's involvement in community Earth Day Clean-up Day

SUNY Cobleskill Men's Soccer Team, Fall 2016 - 2017

RELATED SKILLS

Excellent diagnostic and problem solving skills

Trained in John Deere Service Tech

Experienced in working on hydraulic, electrical and fuel systems Able to read schematics and troubleshoot a variety of systems

Familiar with basic Spanish

Creating a COVER LETTER with Optimal Resume

- Click on "Create New Letter"
- Name your letter (Suggestion: name it the company/organization you are applying to). Click "Start Letter"
- Look for the left box that's named "Browse Letter Types." Click the blue "Continue" box at the bottom.
- There are two main job search letters:
 - Employer Inquiry used when you apply to a specific company, but not a specific job
 - Specific Job Response used when applying to a specific job posting
- Pick the one you want to create and hit "Select."
- You will need to fill-in the contact information for the employer. It is strongly recommended that you address
 the letter to specific person such as "Dear Ms. Smith:" vs. "Dear Hiring Manager:" since this shows attention
 to detail. Most job postings will list who to send the materials to:
 - Only include the country information if the job posting is outside the United States.
- Content Section: When you click on that section a text box will appear with instructions. Delete the instructions and click on the "**Examples**" tab: Three boxes will appear.
 - Letter Types (left box) the type of letter you are creating should be highlighted in yellow.
 - o Paragraphs (middle box) Your letter should have 3 paragraphs;
 - 1. Introductory Paragraph what job you're applying to and how you heard about the job.
 - 2. Content Paragraph this is your opportunity to give more detail about your education; skills and related experience that will help you succeed at the job.

 See GUIDELINES & SAMPLES!
 - 3. Closing Paragraph your opportunity to ask for an interview.

- In signature section, click to "1" to show your resume is included if you've written this in the letter.
- Run a spell check! Ask at least one other person to proofread your letter.
- Submit to the "Review Center" for feedback. For Career Prep, submit to "Moodle" for grading.

COVER LETTER GUIDELINES

Your Return Address City, State, Zip Code Phone Number with Area Code Email Address

Date (example: January 2, 2015)

Employer Contact Information

Name (if you have to, call the company to find out who this would be)

Title

Company

Address

City, State, Zip Code

Different information goes in each paragraph. **Follow this guide...**

Salutation

Dear Mr./Ms. Last Name:

First Paragraph

Mention the position for which you are applying and where you found the job posting. Include the name of a mutual contact, if you have one. Talk about why you want to work or have an internship with that company or organization.

Middle Paragraph(s)

State the completion of your degree, the degree and the institution from where you will receive the degree. This section of your cover letter should describe the skills you have to offer the employer; match your skills to those the employer is looking for in the job posting. Mention specifically how your qualifications match the job you posting. Remember, you are interpreting your resume, not repeating it. Express enthusiasm at the possibility of employment with the company.

Final Paragraph

Let the employer know that you would welcome the opportunity for a personal interview. Include your telephone number and email address. Include information on how you will follow-up. Conclude your cover letter by thanking the employer for considering you for the position.

Complimentary Close

Sincerely,

Handwritten Signature

Your Name typed

Enclosure(s): Resume



125 Stone Road Hanover, MA 12345 (617) 555-5000 debitdb@gmail.com

January 14, 2017

Ms. Jennifer Clark Business Manager Apex Company One River Road Schenectady, NY 12839

Dear Ms. Clark:

Please accept this letter as an indication of my interest in the Marketing Intern position listed on your web site. I would like to begin my career with Apex because of the way you try to deliver integrated solutions to your customers. Enclosed is a copy of my resume for your review.

In May of 2018, I will receive a Bachelor degree in Business Administration from the State University of New York at Cobleskill. During my time at college, I completed five specialized marketing courses with a 3.5 average. This past summer my employment was at Bassett Hospital. This opportunity provided me with valuable hands-on experience in the area of marketing new lab services. One of my main responsibilities was to develop and implement a marketing brochure for the lab. Through this experience, I was able to increase my communication skills both oral and written by conducting several informational meetings. Once the project was completed, I was part of the team that presented the new marketing material to the hospital board. I believe that my education and experience have provided me with the skills to succeed in the marketing field.

I would welcome an opportunity for a personal interview at your convenience. I will contact you within one week to determine the status of my application. If you have any questions about my qualifications, please feel free to contact me at (617) 555-5000. Thank you for your time and consideration.

Sincerely,

Debra Debit

Debra Debit

Enclosure: Resume

RESUME CHECKLIST

пете а	are some neiprui nints to neip make sure your resume is effective and professional.
purpose res	ume focused on the career you are pursuing? It is not recommended to have a general, allume. Effective resumes are tailored to specific job fields. You may find you have more than
	depending on the type of job you are applying for.
	nple, if you are applying for a web design position, you would "showcase" ed classes, job experience or skills.
•	resume show the employer that you have the skills to do the job?
	<u>e job description</u> and make sure your resume shows how you meet equirements (skills, experience, certifications, etc.) If you don't, the employer may lose interest.
ls your resu	ume easy to read?
Bold impUse bull	portant information (degrees and job titles that are related to the field).
	e complete sentences and remove unnecessary text.
	equal amount of white space (don't bunch your information together).
	easy to read font: Arial is recommended.
	sing a font size smaller than 11 point.
Don't us	e the word "I". Write in the third person.
ls it the rigl	nt length? In most cases, it is expected that an undergraduate resume will be one page.
If you have I field you are	k history listed correctly? List your most recent job first and work your way back in time. had a lot of small jobs, it isn't necessary to list all of them (especially if they are not related to the going into). Focus on the job experience that is relevant to the job you are applying for. All ould be summarized the following way:
WORK	Have developed a quality work history demonstrating excellent communication
HISTORY	and customer service skills by working continuously since June 2015
	 Server, Cobleskill Diner, Cobleskill, NY, September 2017 to present
	 Sales Associate, Wal*Mart, Cobleskill, NY, June 2016 – August 2017
	 Lifeguard, Cobleskill Town Pool, Cobleskill, NY, Summer 2015
	ume up to date? You should be continuously updating your resume. Take off information that
	or no longer relevant. Add new awards, job experiences and skills that are related to your
targeted job	field.
Do vou hav	re an account on College Central Network? All full-time, part-time, on-campus, off-campus,
-	s are listed on CCN. Once your resume has been reviewed you can upload it to CCN.
·	re an E-Portfolio? It is an electronic version of your resume and is an excellent tool to back-up
-	ive listed on it. You can upload photos, videos, scanned documents and examples of your work
•	
Tou can cre	ate your E-portfolio on College Central Network. Pick up the guide at the CCD.

If you need assistance, Interns are available every afternoon in the CCD to help you set-up your resume.